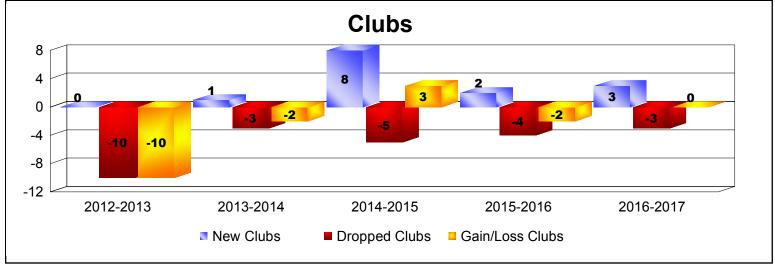
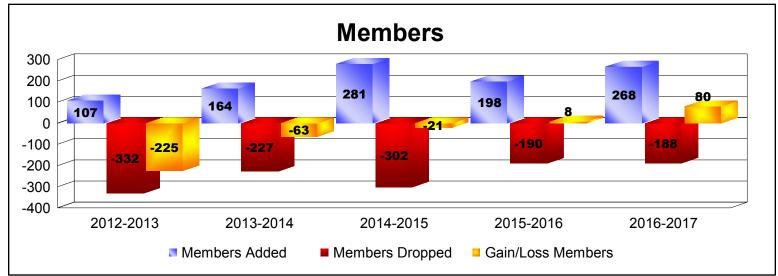
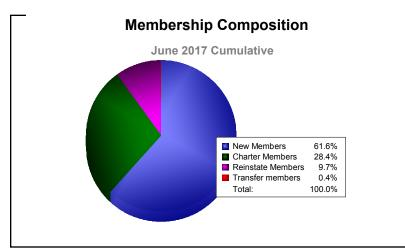
District B 6

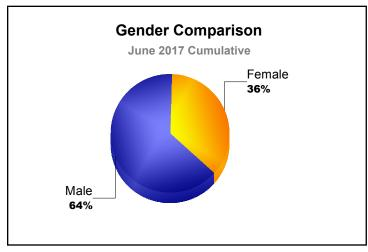
As of June 2017 Cumulative

Year	New Clubs	Dropped Clubs	Gain/ Loss Clubs	New Members	Charter Members	Reinstate Members	Transfer Members	Total Member Added	Total Members Dropped	Gain/ Loss Members
2012-2013	0	-10	-10	58	2	47	0	107	-332	-225
2013-2014	1	-3	-2	57	52	52	3	164	-227	-63
2014-2015	8	-5	3	76	193	7	5	281	-302	-21
2015-2016	2	-4	-2	133	46	13	6	198	-190	8
2016-2017	3	-3	0	165	76	26	1	268	-188	80
Average	3	-5	-2	98	74	29	3	204	-248	-44









MBR0065 Page 1 of 1 7/21/2017 12:48:58PM